Directions and Parking Information

Outpatient Therapy Center

Located in the Professional Building • 350 Lafayette SE, Grand Rapids, MI 49503

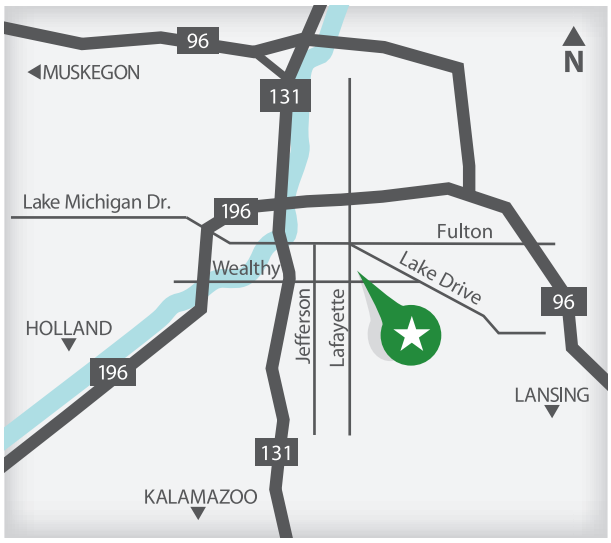

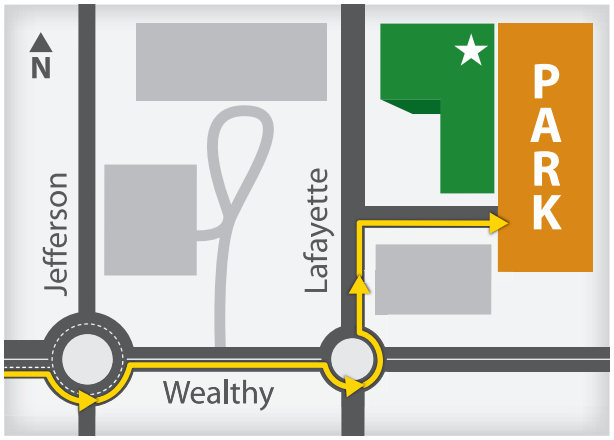

Parking at the Professional Building

Parking ramp level numbers match the floor numbers of the Professional Building. For example, level 2 in the parking garage is floor 2 of the Professional Building. Parking is free and elevators are located at all levels.

The outpatient registration desk is located on the 2nd floor (street level) of the Professional Building.

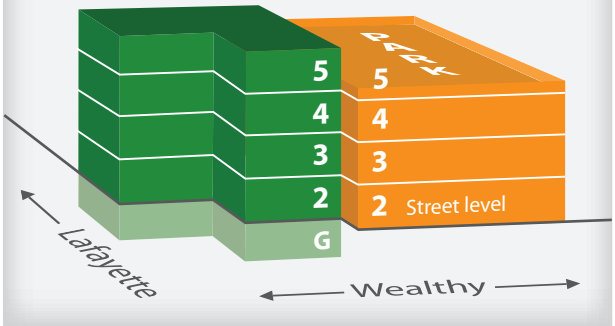

Location

The **Outpatient Therapy Center** is located in the Mary Free Bed Professonal Building, at **350 Lafayette SE, Grand Rapids, MI 49503**

Outpatient registration is located on the **2nd floor (street level)** of the Professional Building. The entrance is located on level 2 (street level) of the parking ramp, but you may park on any level. Proceed to level 2 (street level) and follow signs to the **Information Registration Scheduling Desk** (as you enter on your left) to register.

Contact

You can reach the Outpatient Therapy Center information desk by calling **616.242.0366** or **800.668.6001**

Directions and Parking

From the north: (Rockford/Big Rapids)

- South on U.S. 131 to Wealthy St. exit **(Exit 84A)**
- Turn left on Wealthy St.
- Proceed on Wealthy St. **in the right lane**
- Enter Jefferson St./Wealthy St. round-about **in the right lane**
- Travel one-half (1/2) around island, **continue on Wealthy St.**
- Enter second round-about at Wealthy St./Lafayette Ave., travel three-quarters (3/4) around island, **to turn left onto Lafayette Ave.**
- Take your **first right** to enter the parking ramp
- Park on any level in the parking ramp (parking is free)
- Building entrances are located in the northwest corner of each level
- Once inside, registration is located on **level 2** (street level)
- Follow signs to the **Information Registration Scheduling Desk** to register

From the south: (Kalamazoo)

- North on U.S. 131 to Wealthy St. exit **(Exit 84A on your left)**
- Turn right on Wealthy St.
- Proceed on Wealthy St. **in the right lane**
- Enter Jefferson St./Wealthy St. round-about **in the right lane**
- Travel one-half (1/2) around island, **continue on Wealthy St.**
- Enter second round-about at Wealthy St./Lafayette Ave., travel three-quarters (3/4) around island, **to turn left onto Lafayette Ave.**
- Take your **first right** to enter the parking ramp
- Park on any level in the parking ramp (parking is free)
- Building entrances are located in the northwest corner of each level
- Once inside, registration is located on **level 2** (street level)
- Follow signs to the **Information Registration Scheduling Desk** to register

Restoring Hope and Freedom
Mary Free Bed
Rehabilitation Hospital

Directions and Parking Information

Outpatient Therapy Center

Located in the Professional Building • 350 Lafayette SE, Grand Rapids, MI 49503

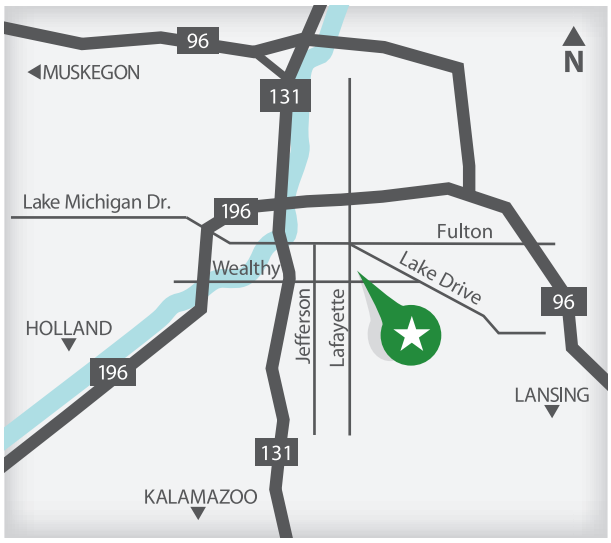

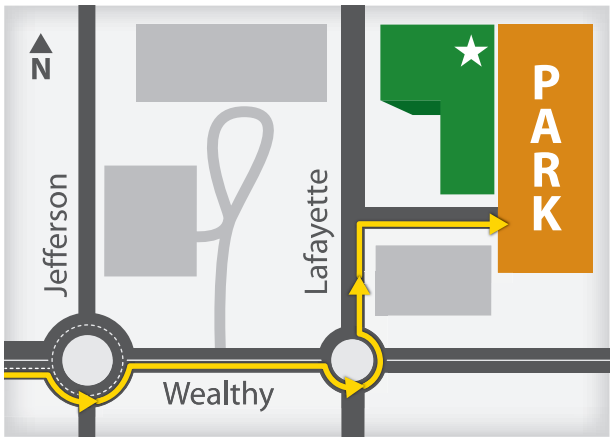

Parking at the Professional Building

Parking ramp level numbers match the floor numbers of the Professional Building. For example, level 2 in the parking garage is floor 2 of the Professional Building. Parking is free and elevators are located at all levels.

The outpatient registration desk is located on the 2nd floor (street level) of the Professional Building.

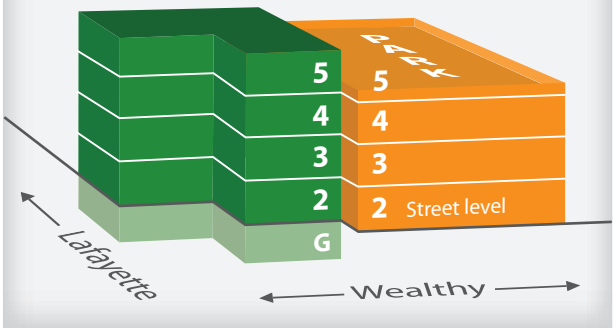

Directions and Parking cont.

From the east: (Lansing)

- I-96 to I-196 westbound **(watch for fork in the road at I-196 just after Beltline; stay left)**
- Continue on I-196 to U.S. 131 South **(Exit 77B)**
- South on U.S. 131 to Wealthy St. exit **(Exit 84A)**
- Turn left on Wealthy St.
- Proceed on Wealthy St. **in the right lane**
- Enter Jefferson St./Wealthy St. round-about **in the right lane**
- Travel one-half (1/2) around island, **continue on Wealthy St.**
- Enter second round-about at Wealthy St./Lafayette Ave., travel three-quarters (3/4) around island, **to turn left onto Lafayette Ave.**
- Take your **first right** to enter the parking ramp
- Park on any level in the parking ramp (parking is free)
- Building entrances are located in the northwest corner of each level
- Once inside, registration is located on **level 2** (street level)
- Follow signs to the **Information Registration Scheduling Desk** to register

From the west: (Muskegon/Grand Haven)

- I-96 eastbound to U.S. 131 South **(Exit 31A)**
- South on U.S. 131 to Wealthy St. exit **(Exit 84A)**
- Turn left on Wealthy St.
- Proceed on Wealthy St. **in the right lane**
- Enter Jefferson St./Wealthy St. round-about **in the right lane**
- Travel one-half (1/2) around island, **continue on Wealthy St.**
- Enter second round-about at Wealthy St./Lafayette Ave., travel three-quarters (3/4) around island, **to turn left onto Lafayette Ave.**
- Take your **first right** to enter the parking ramp
- Park on any level in the parking ramp (parking is free)
- Building entrances are located in the northwest corner of each level
- Once inside, registration is located on **level 2** (street level)
- Follow signs to the **Information Registration Scheduling Desk** to register

From the Southwest: (Holland)

- I-196 to U.S. 131 South to Wealthy St. **(Exit 84A on your right)**
- Turn left on Wealthy St.
- Proceed on Wealthy St. **in the right lane**
- Enter Jefferson St./Wealthy St. round-about **in the right lane**
- Travel one-half (1/2) around island, **continue on Wealthy St.**
- Enter second round-about at Wealthy St./Lafayette Ave., travel three-quarters (3/4) around island, **to turn left onto Lafayette Ave.**
- Take your **first right** to enter the parking ramp
- Park on any level in the parking ramp (parking is free)
- Building entrances are located in the northwest corner of each level
- Once inside, registration is located on **level 2** (street level)
- Follow signs to the **Information Registration Scheduling Desk** to register